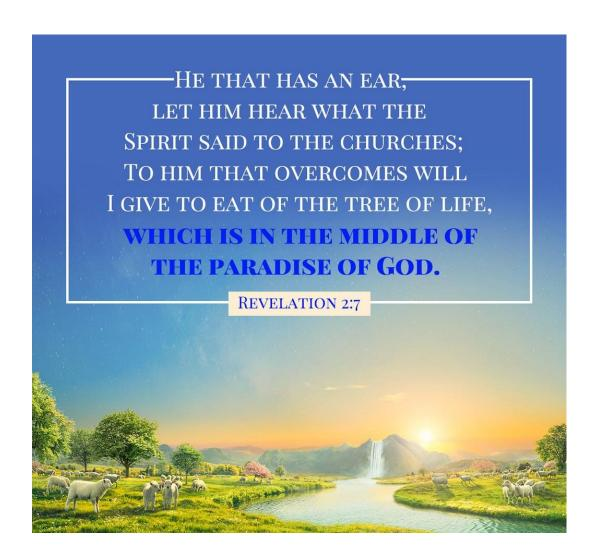
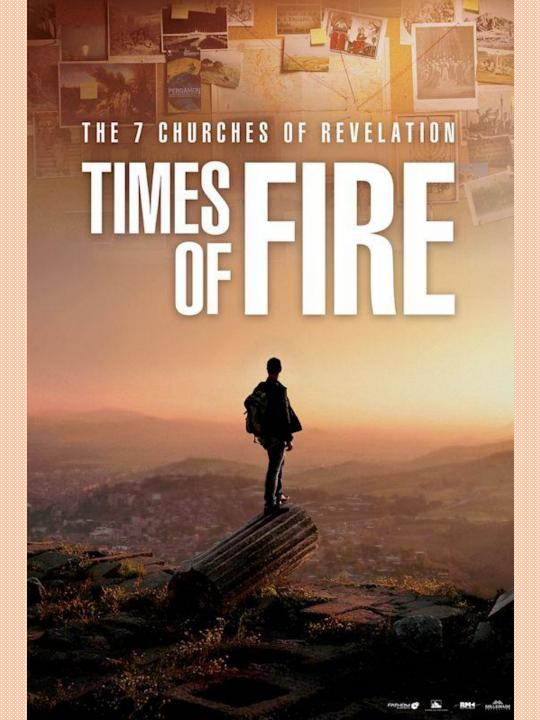
The Tree and the Crown of Life





Byzantine Empire



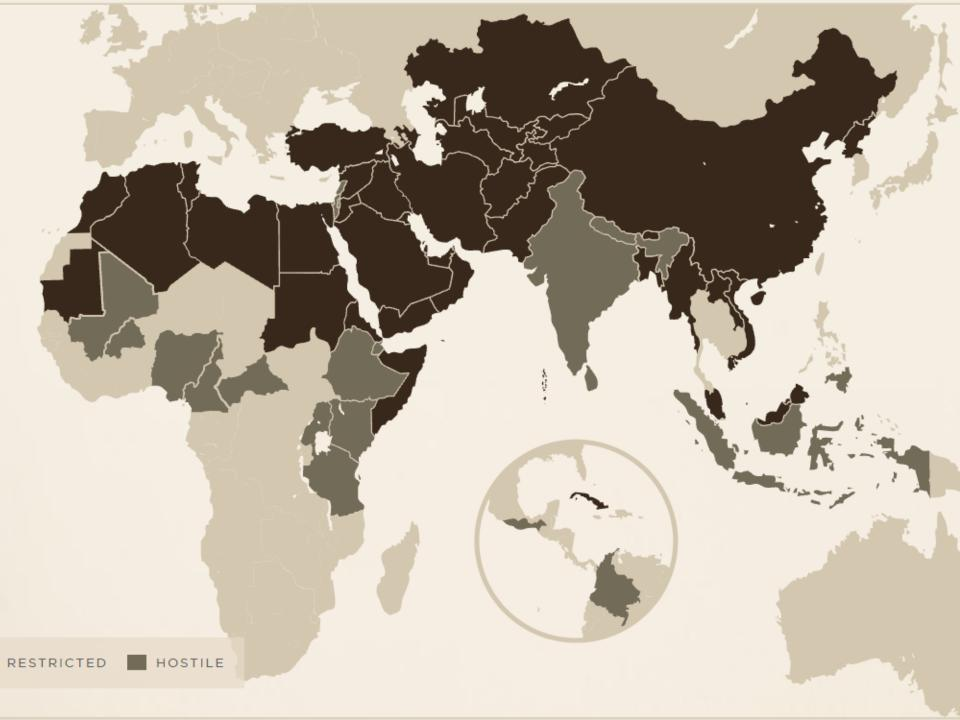






He who has an ear, let him hear what the Spirit says to the churches.








Overcomers



I know that you cannot tolerate wicked men, that you have tested those who claim to be apostles but are not, and have found them false.



Lost Love

= Closed Churches

Repent and do the things you did at first. If you do not repent, I will come to you and remove your lampstand from its place.

In General Social Survey, just over a quarter of U.S. adults now say they 'never' attend religious services

	NET Monthly or more	Nearly every week or more	1-3 times per month	NET Several times a year or less	1-3 times per year or less than yearly	Never	Don't know/ refused
	%	%	%	%	%	%	%
Early 1970s	53	38	16	46	35	11	<1=100
Late 1970s	51	35	16	49	35	13	<1
Early 1980s	51	36	15	48	36	13	1
Late 1980s	52	35	17	48	33	15	<1
Early 1990s	50	34	17	48	34	14	2
Late 1990s	47	31	16	51	35	17	2
Early 2000s	47	31	16	52	34	18	1
Late 2000s	46	31	16	53	31	22	<1
Early 2010s	45	29	15	55	30	25	<1
Late 2010s	43	28	15	56	29	27	1

Note: Based on analysis that excludes respondents who were part of oversamples in 1982 and 1987 (SAMPLE=4,5,7). Estimates are weighted using the variables WTSSALL for 1972-2002 and WTSSNR for 2004-2018.

Source: General Social Survey.

PEW RESEARCH CENTER

[&]quot;In U.S., Decline of Christianity Continues at Rapid Pace"